

Electric - Qmax 165 m³/h - 2.750 l/min (726 USgpm) - Hmax 21 m (69 ft)
Code on request



Product Data

Suction port

Threaded - 4" ISO 228 (BSP)

Delivery port

Threaded - 4" ISO 228 (BSP)

Omax

165 m3/h - 2.750 l/min (726 USgpm)

...

21 m (69 ft)

Solids handling

50 mm (2")

Motor power

11 kW - 15 HP

Motor brand

Electro Adda E3G

Weight

213 kg (469 lb)

Indicative picture of the product

Close-coupled self-priming centrifugal pump with electric motor

Characteristics

The J series self-priming centrifugal pumps are used in applications where a rapid priming capacity is required from demanding suction heights combined with the ability to transfer and manage polluted fluids, dirty and abrasives with suspended large diameter solids. The system is based on an inspectable pump casing which also acts as a water tank allowing a first quick priming without auxiliary systems, simplifying management of the system and reducing the time for maintenance. Within the physically permitted suction height limits, J pumps are a more comfortable and reliable solution than submersible pumps and vertical submersed impeller pumps.

Benefits

1) Rapid self-priming

Without foot valve up to a height of 7.5 m (24.5 ft)

2) High resistance

To abrasive liquids which are turbid and sandy

3) Semi-open impeller

High thickness casting impact resistant

4) Wear plate/plates

Easily replaceable stainless steel wear plate/ plates

5) Easy maintenance

Removable front cover for direct access to the impeller

Applications

Industry:

clean, dirty, sandy, muddy, neutral, alkaline, acidic liquids; low viscous petroleum products, solvents even if dirty; milk of lime, caustic soda; washing, cooling, recirculation, smoke scrubbing.

Treatment:

pumping polluted corrosive wastewater containing sand, mud or solids in suspension; dosing neutralizing liquids; pumping out settled sludge.

Naval

loading and unloading; bilge pumping; washing, firefighting, stripping, sanitary duty and circulation.

Agriculture:

surface irrigation; liquid manure oxygenation; transfer and spraying liquid manure or fertilizers; distribution of liquid animal feed; transfer of wine must; washing.

Varisco S.r.I. has certified its Quality, Environment and Safety Management System in accordance with the requirements of the international standard ISO 9001-14001-45001, recognized by the Lloyd Register.



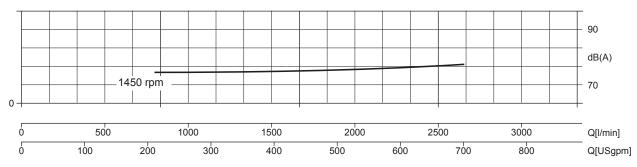
PERFORMANCE CURVES

Test according to UNI EN ISO 9906 standard - level 2B Installed power: 11 kW - 15 HP (1.450 rpm)

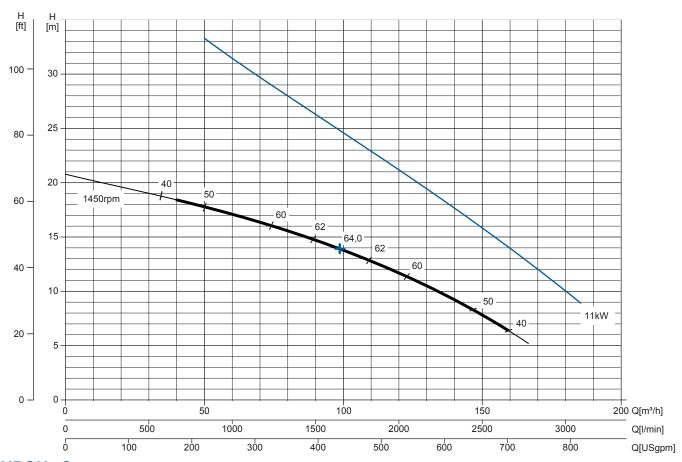
Test liquid: clean water, density 1.000 kg/m³ Spherical solids handling: D.50 mm (2")

Noise Curve

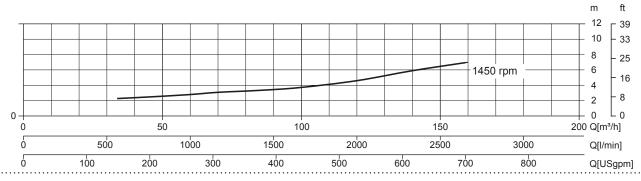
dB(A)=max noise level at 1 m



Speed Curve



NPSHr Curve





TECHNICAL DATA

Pump

• • • • • • • • • • • • • • • • • • • •			
Pump model	JE 4-250 B11 FT41		
Qmax [1.450 rpm]	165 m³/h - 2.750 l/min (726 USgpm)		
Hmax [1.450 rpm]	21 m (69 ft)		
Suction port	Threaded - 4" ISO 228 (BSP)		
Delivery port	Threaded - 4" ISO 228 (BSP)		
Impeller type	Semi open, 2 vanes		
Solids handling	50 mm (2")		
Casing	ASTM A351 CF3M stainless steel + zinc anodes		
Impeller	ASTM A351 CF3M stainless steel		
Wear plate	ASTM A351 CF3M stainless steel		
Non-return valve	check-valve, FKM		
Shaft	39NiCrMo3 EN 10083 carbon steel		
Mechanical seal	Silicon carbide / Silicon carbide		
Elastomers	FKM		
Lubrication	Grease		
Bearing bracket	EN 1561 EN-GJL-200 cast iron, with grease lubricated ball bearings for life		

Motor

Mains supply (Three-phase)	380 VD/660 VY ± 5%	400 VD/690 VY ± 10%	415 VD/720 VY ± 5%
Frequency (Nominal speed)		50 Hz ± 2%/ 1.450 rpm	
Absorbed current		19,1/11 A	
Starting Current Is/In	7.9		
Efficiency (100%)	91,4% (IE3)		
Model	Electro Adda E3G		
Standards		IEC 60034-1	
Construction	Cast iron, TEFC		
Mounting arrangement		IM 2001 B35	
No. poles		4	
Rated power		11 kW - 15 HP	
Degree of protection		IP55	
Markings	CE		
Insulation class/Temperature	F/80°K		
Duty type		Continuous - S1	
Temperature sensors		N/A	

Arrangement

Dimensions	1087 x 421 x 487 mm (43 x 16 x 19")		
Coating	Polyurethane enamel, average thickness of 100 μm		
Color	RAL 5010 blue (standard)		
Features	Close-coupling bell housing with double ball bearing		
Height connection	0,36 m (1,2 ft)		

Optionals

Flanged ports DN100 PN16 EN1092-1 Type B	code 10042792
Flanged ports 4" ANSI B16.1 Class 125 R.F.	code 10042828
Automatic mechanical seal greaser	code 10008316
Integrated VSD motor inverter	Available on request

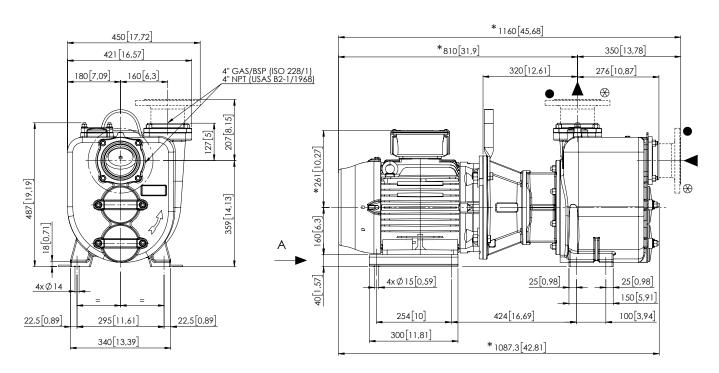
Weight

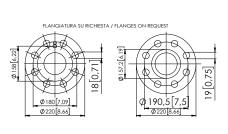
Not weight	212 kg (460 lb)
Net weight	213 kg (469 lb)

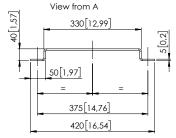


DIMENSIONS

mm [in]







- Notes/Note:

 Dimensions in square bracket are inches

 * Le dimensioni riportate tra parentesi quadre sono espresse in pollici

 Approximate dimension: it may change with engine supplier

 * Dimensione indicativa: potrebbe variare in funzione della marca motore

PACKAGING DIMENSIONS

Dimensions

JE 4-250 B11 FT41 (L x W x H mm Gross weight (pump + packing)

1000 x 800 x 750 mm 233 kg (514 lb)

